Avon & Somerset Lammy Review Sub-group

Desmond Brown Independent Chair



The Lammy Review and Race Disparity Audit (2017) To investigate evidence of possible bias against black defendants and other ethnic minorities....

"Fight against the burning injustice"
"If you're black, you're treated more harshly by the criminal justice system than if you're white."

The Prime Minister announced the Race Disparity Audit



August 2016

Race Disparity Reviews

- The Lammy Review(2017)
- The Young Review (2014)
- Shaping the Future (2013)
- Double Trouble PRT (2010)
- Race Review NOMS (2008)
- Less Equal Than Others CLINKS (2008)
- SEED 4 BME Offenders (2006)
- Social Exclusion Unit report (2002)
- Macpherson report (1999)



"An effective justice system depends on procedural fairness. Equitable treatment at every stage in the criminal justice process is essential. And a society that cannot trust its institutions to protect the people and treat them fairly cannot effectively control the crime that we rightly fear."

> Tackling Racial Disparity in the Criminal Justice System: 2018 Update



Avon & Sommerset Lammy Sub- Group Membership

C.O.R.E

National Probation Service (NPS)

Avon & Somerset Police

Her Majesty's Court and Tribunal Service (HMCTS)

A&S Deputy Bench Chairman

Stand Against Racism and Inequality

Citizens Advice/ Witness Services

Bristol City Council

HMPPS

BAME Lawyers

OPCC

LCJB Business Manager

Resident Judge

CPS

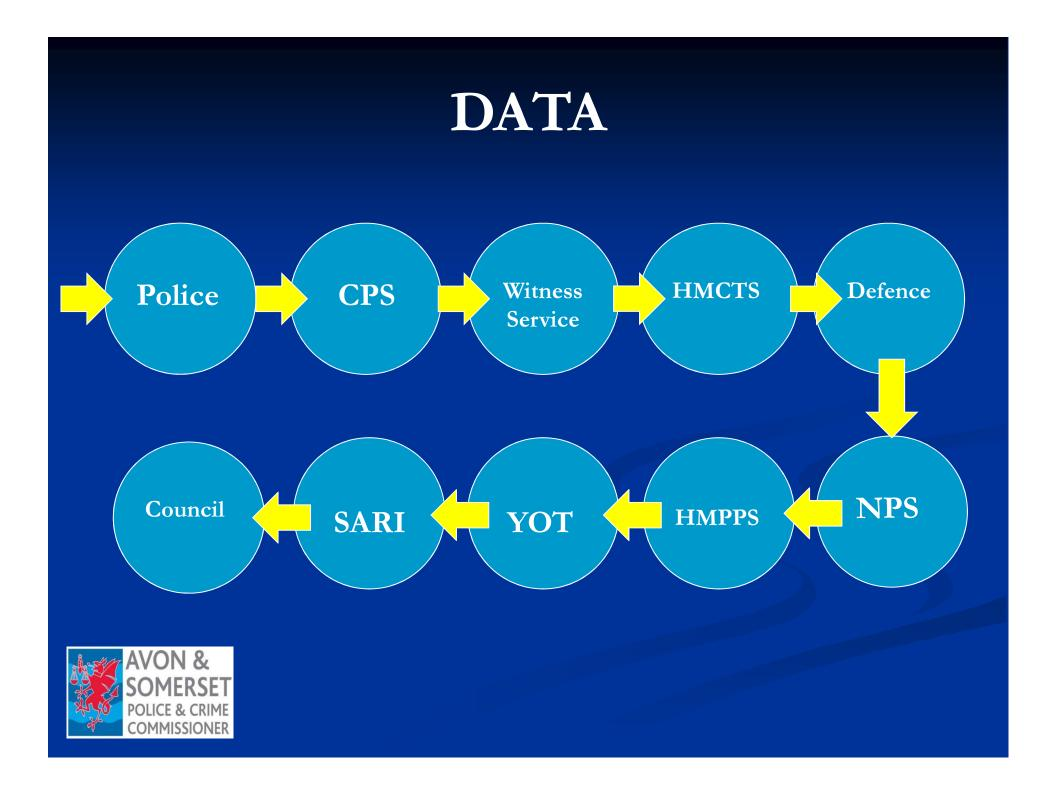
Youth Offender Service (YOT)



Core Principles

- Delivering Fairness
- Building Trust
- Sharing Responsibility

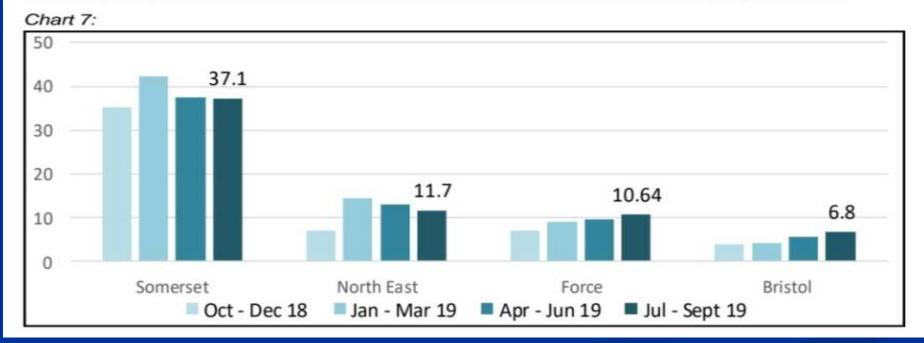




Stop & Search Task & Finish Group

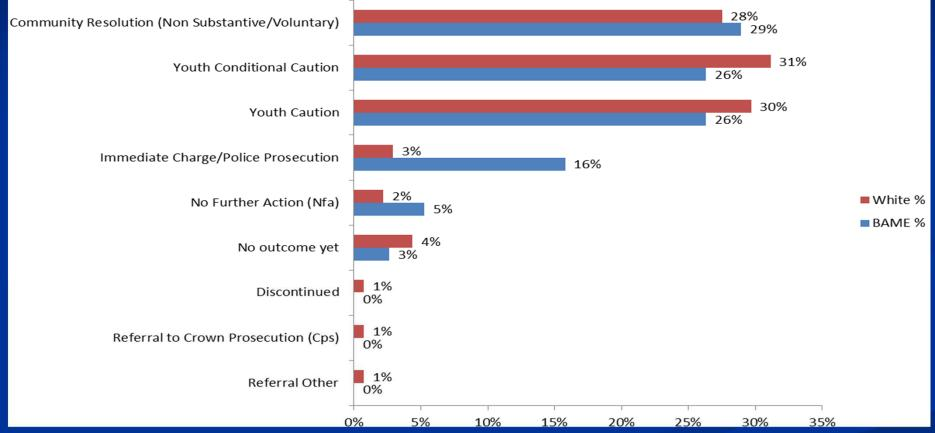
Disproportionality

Black people searches in relation to the black resident population





Youth Justice Task & Finish Group



Demographics of young people supported by Bristol YOT through the out of court and court process during the period 01/10/2018 - 30/09/2019



Prisons Task & Finish Group

Population

National average of BAME prisoner population = 27.07%(National average of White prisoner population = 72.93%)

Complaints Raised

National average of complaints for BAME prisoners = 32.28%

(National average of complaints Raised by White prisoners = 67.72%)

Highest proportion of BAME complaints in comparison to population

Lowest proportion of BAME complaints in comparison to population

	Comp	Рор		Comp	Рор
Avon & Sth	28.62%	20.47%	N Mids	22.51%	27.02%
Sth Cen	34.35%	26.74%	IRC	45.18%	49.27%
AVON &					



Judicial Task & Finish Group

- Work with MOJ and HHJ Peter Blair QC to agree process to collect sentencing data from A&S crown Courts including ethnicity outcome data
- Recruitment, Retention and Development of Courts, Tribunals and Magistracy staff and volunteers



Questions

